## **SUMMARY PERFORMANCE REPORT**



#### Introduction

This report covers the status of SHG Performance Indicators as at 31<sup>st</sup> March 2023 – summarising **Quarter 4** (period January to March).

The delivery of SHG Goals and Objectives is monitored centrally using a total of 152 performance indicators relevant to the six SHG Strategy & Delivery Plans for the current financial year 2022/23. Directors are responsible for ensuring the submission of progress reports and supporting evidence in accordance with the agreed reporting cycle as set out in the table below.

PORTFOLIO	REPORTING CYCLE								
DIRECTORATE	MONTHLY	QUARTERLY	QUARTERLY/	6-	ANNUALLY	OVERALL			
			ANNUALLY	MONTHLY		TOTAL			
Central Support									
Services:	1	27		2	7	37			
IT									
Performance									
Statistics									
Press Office									
Human Resources									
Transport									
Education, Skills &									
Employment		4		7	7	18			
Environment,		3		9	3	15			
Natural Resources									
and Planning									
Health & Social									
Care:									
Health	2	5	1	2	7	17			
Social Care		14				<u>14</u> 31			
						31			
Safety, Security &									
Home Affairs:		22			14	36			
Police &									
Immigration									
HM Customs									
Treasury,		6			9	15			
Infrastructure &									



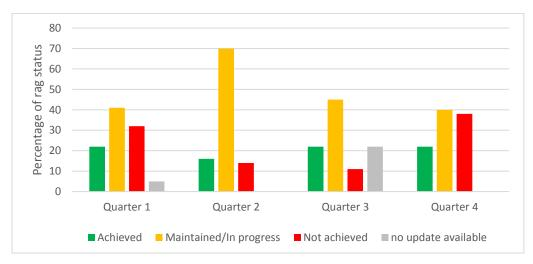
## **SUMMARY PERFORMANCE REPORT**

Sustainable Development						
TOTAL	3	91	1	22	47	152

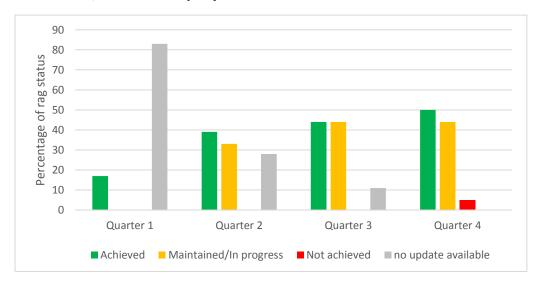
**Current Status** – A total of 93 % (142) of the Performance Indicator updates due for Quarter 3 were received and 7% (10) remained outstanding due to current unavailability of data/information.

See charts below showing % of rag status for quarter 3 of each Portfolio:

#### **Central Support Services**

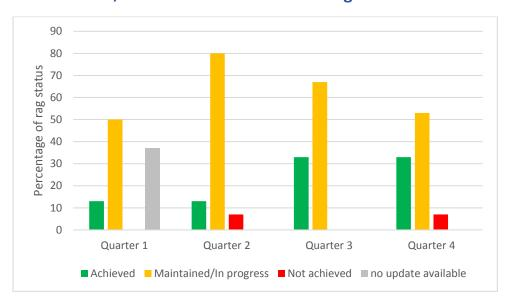


### **Education, Skills & Employment**

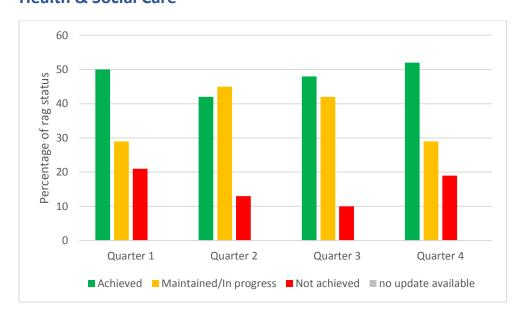




# **Environment, Natural Resources & Planning**

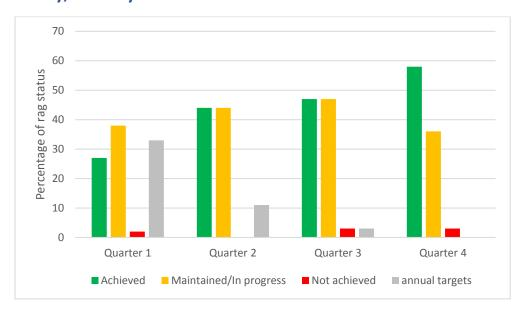


## **Health & Social Care**

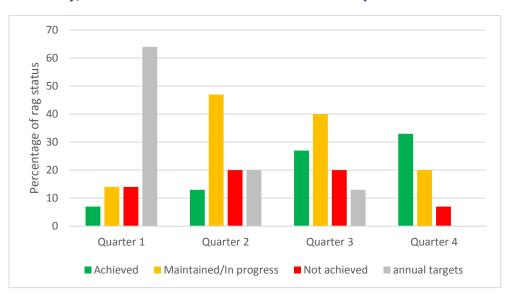




## Safety, Security & Home Affairs



## **Treasury, Infrastructure & Sustainable Development**



For detailed reports showing updates and achievements for Quarter 4, please see individual Portfolio reports listed with this summary report.