SUMMARY PERFORMANCE REPORT



Introduction

This report covers the status of SHG Key Performance Indicator reporting as at 30th June 2023 – **Quarter 1** covering the **period April to June 2023.**

The delivery of SHG Goals and Objectives is monitored centrally using a total of 39 key performance indicators relevant to SHG Vision & Strategy April 2022-25. Directors are responsible for ensuring the submission of progress reports and supporting evidence in accordance with the agreed reporting cycle as set out in the table below:

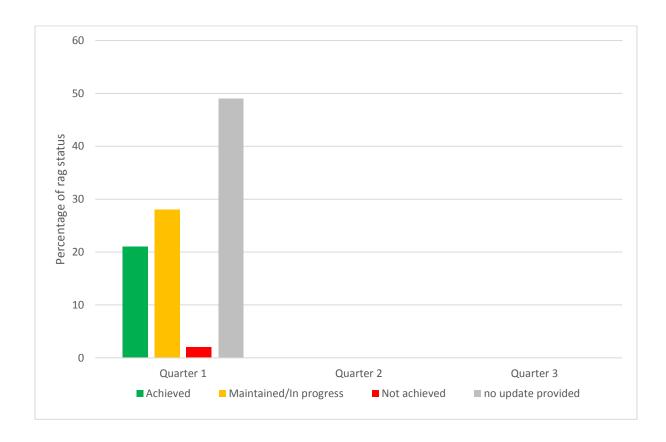
PORTFOLIO	REPORTING CYCLE					
DIRECTORATE	MONTHLY	QUARTERLY	QUARTERLY/	6-	ANNUALLY	OVERALL
			ANNUALLY	MONTHLY		TOTAL
Central Support		1			1	4
Services:						
IT				1		
Performance						
Statistics						
Press Office						
Human Resources					1 (2023)	
Transport						
Education, Skills &		1			2	3
Employment						
Environment,				5	2	7
Natural Resources						
and Planning						
Health & Social						
Care:						8
Health		1			5	
Social Care		2				
Safety, Security &						
Home Affairs:		1				2
Police &						
Immigration						
HM Customs						
Maritime					1	
Treasury,						
Infrastructure &		3	1		8	12
Sustainable						
Development						
Connect Sth Ltd	2				1	3
	2	9	1	6	21	39
TOTAL						

SUMMARY PERFORMANCE REPORT



Current Status – A total of 51% (20) of the Key Performance Indicator updates due for Quarter 1 were received, the remaining 49% (19) indicators are 6-monthly or annual targets and currently collating data/information with no progress to report during this period.

See chart below showing % of rag status for 1st quarter of the year:



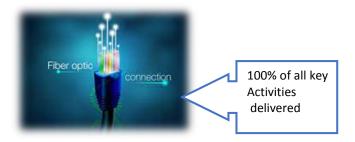




Notable Achievements within Quarter 1:

Passenger volume by mode of air
- Percentage change = +92%

With the lifting of Entry
Regulations in August 2022 and
resumption of weekly flights later
that year passenger numbers
have recovered and now back to
pre-travel restriction levels.





+265% change in number of visitors to St Helena......

Total visitor arrivals (Apr-May 2023) = 292 compared to visitor arrivals (April-May 2022) = 80

100% of child protection cases reviewed within required timescales






SUMMARY PERFORMANCE REPORT



Management Strategy for Covid-19 established and implemented throughout the reopening of the Island.



A total of 417 incidents were recorded during the period April to June of which 54 were classified as crimes.

100% of crimes properly recorded





52% of diabetics with good diabetes management/control ... 1150 on register as at end of Quarter 1



100% mental health patients requiring specialist interventions had access to a remote consultation within 6 weeks of initial assessment