## **SUMMARY PERFORMANCE REPORT**



#### Introduction

This report covers the status of SHG Performance Indicators as at 30<sup>th</sup> September 2021 – summarising **Quarter 1** (period April to June 2021) and **Quarter 2** (period July to **September 2021**.

The delivery of SHG Goals and Objectives is monitored centrally using a total of 173 performance indicators relevant to the six SHG Strategy & Delivery Plans for the current financial year 2021/22. Directors are responsible for ensuring the submission of progress reports and supporting evidence in accordance with the agreed reporting cycle as set out in the table below.

PORTFOLIO	REPORTING CYCLE								
DIRECTORATE	MONTHLY	QUARTERLY	QUARTERLY/	6-	ANNUALLY	OVERALL			
			ANNUALLY	MONTHLY		TOTAL			
Central Support									
Services:	1	23		3	10	37			
IT									
Performance									
Statistics									
Press Office									
Human Resources									
Transport									
Education, Skills &									
Employment				6	6	12			
Environment,		6		8	5	19			
Natural Resources and Planning									
Health & Social									
Care:	4	8	1		15	28			
Health									
Social Care		18				<u>18</u> 46			
Safety, Security &									
Home Affairs:		28			15	43			
Police &									
Immigration									
HM Customs									



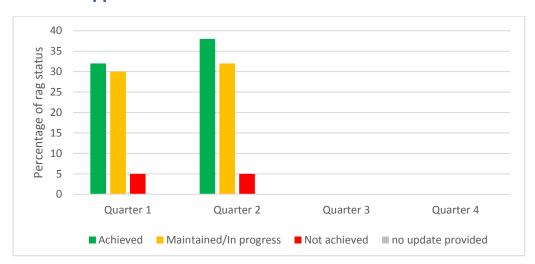
## **SUMMARY PERFORMANCE REPORT**

Treasury,		7			9	16
Treasury, Infrastructure &						
Sustainable						
Development						
	5	90	1	17	60	173
TOTAL						

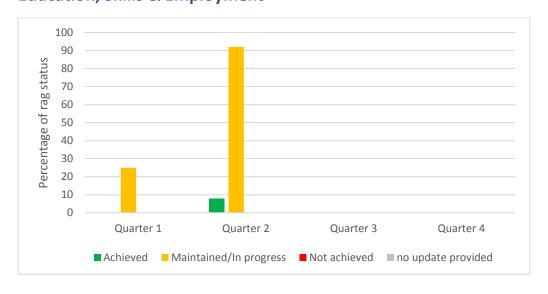
**Current Status** – A total of 66% (114) of the Performance Indicator updates due for Quarter 2 were received and 2% (4) remained outstanding. The remaining 32% (55) indicators are annual targets.

See charts below showing % of rag status for quarter 1 and 2 of each Portfolio:

# **Central Support Services**

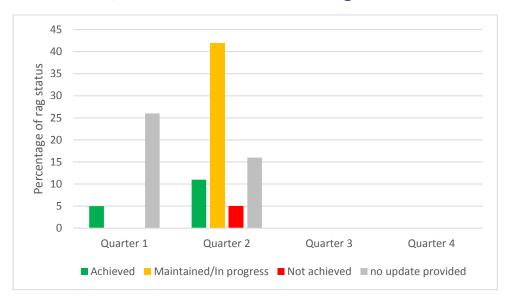


## **Education, Skills & Employment**

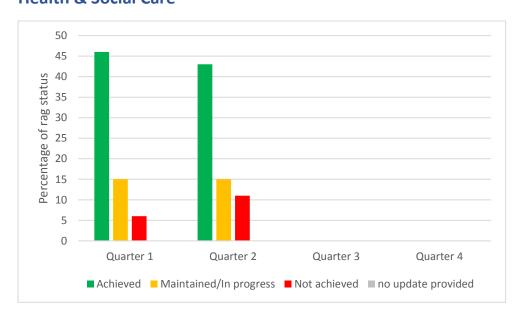




# **Environment, Natural Resources & Planning**

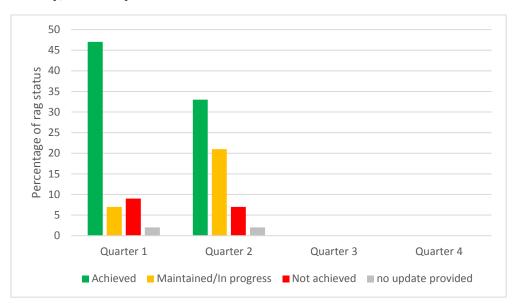


## **Health & Social Care**

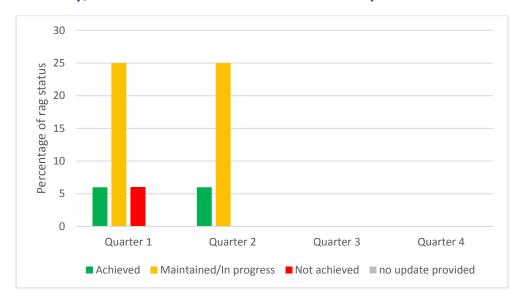




# Safety, Security & Home Affairs



# **Treasury, Infrastructure & Sustainable Development**



# St Helena Government

### **SUMMARY PERFORMANCE REPORT**

For detailed reports showing updates and achievements for Quarters 1 and 2, please click the links below (Annex A)

#### Annex A

#### Quarter 1:

https://www.sainthelena.gov.sh/wp-content/uploads/2021/12/Qtr-1-Central-Support-Service-2021-22.pdf

https://www.sainthelena.gov.sh/wp-content/uploads/2021/12/Qtr-1-Education-2021-22.pdf

https://www.sainthelena.gov.sh/wp-content/uploads/2021/12/Qtr-1-ENRP-2021-22.pdf

https://www.sainthelena.gov.sh/wp-content/uploads/2021/12/Qtr-1-Health-Social-Care-2021-22.pdf

https://www.sainthelena.gov.sh/wp-content/uploads/2021/12/Qtr-1-Safety-Security-Home-Affairs-2021-22.pdf

https://www.sainthelena.gov.sh/wp-content/uploads/2021/12/Qtr-1-TISD-2021-22.pdf

#### Quarter 2:

https://www.sainthelena.gov.sh/wp-content/uploads/2021/12/Qtr-2-Central-Support-2021-22.pdf

https://www.sainthelena.gov.sh/wp-content/uploads/2021/12/Qtr-2-Educ-Skills-Emp.-2021-22.pdf

https://www.sainthelena.gov.sh/wp-content/uploads/2021/12/Qtr-2-ENRP-2021-22.pdf

https://www.sainthelena.gov.sh/wp-content/uploads/2021/12/Qtr-2-Health-Social-Care-2021-22.pdf

https://www.sainthelena.gov.sh/wp-content/uploads/2021/12/Qtr-2-Safety-Security-H.-Affairs-2021-22.pdf

https://www.sainthelena.gov.sh/wp-content/uploads/2021/12/Qtr-2-TISD-2021-22.pdf