### Introduction

On 3 May 2017, history was made on St Helena, when a charter plane sourced by Air Partner successfully transported 60 passengers from Cape Town affected by the cancellation of two RMS voyages, and landed at St Helena Airport.

A Dietician took up post in May within Health Directorate, and has started seeing referred patients, along with a School Nurse who started with the Schools Health service on St Helena.

15% of our social housing stock has considerably improved over the past year and HTH CDA site works are on-going. The formal launch of the St Helena Community College was held on 17 May 2017 and attracted additional Interest and enrolment with 521 individuals now registered on courses.

Actual revenues from taxation and customs dues are lower than projected for the year to date.

#### Summary of Performance

Some of the headlines for May are as follows:

- 96% of total population of 2 year olds up to date with vaccinations
- 19.33% of energy generation from renewables with 7 interruptions.
- 2254 episodes of patients accessing primary health care, an increase from previous month.
- 42% of school children are obese or overweight (28% overweight, 14% obese)
- 136 people now access Home Care
- 521 individuals now registered for courses at the Community College
- 100% of Report It, Sort It reports acknowledged and allocated for action.
- 100% of Safeguarding (children's) assessments completed within timescales

### **Overall Summary**

	Apr	il	Мау		
	Overall Progress	Leading Indicator 2017/18	Overall Progress	Leading Indicator 2017/18	
R	2	2	3	2	
AR	2	2	2	2	
A	29	29	30	30	
G	13	13	13	14	
Unknown (due to lack of data)	3	3	1	1	

The above table summarises the data in the report. There are 49 areas outlined in the report and both backward and forward looking RAG ratings have been provided.

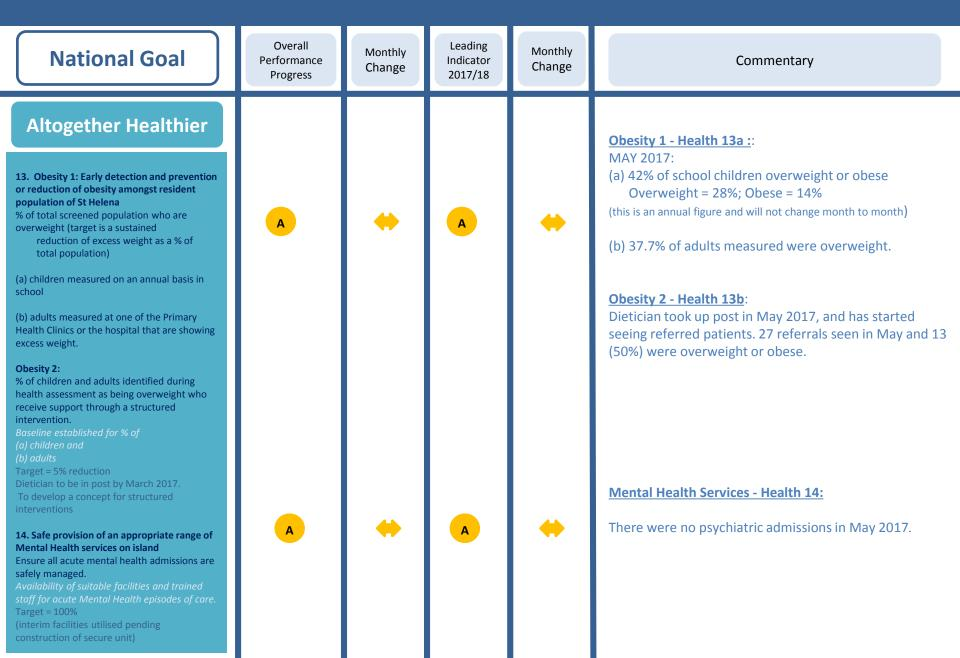
For this report information has been provided for all areas (50).

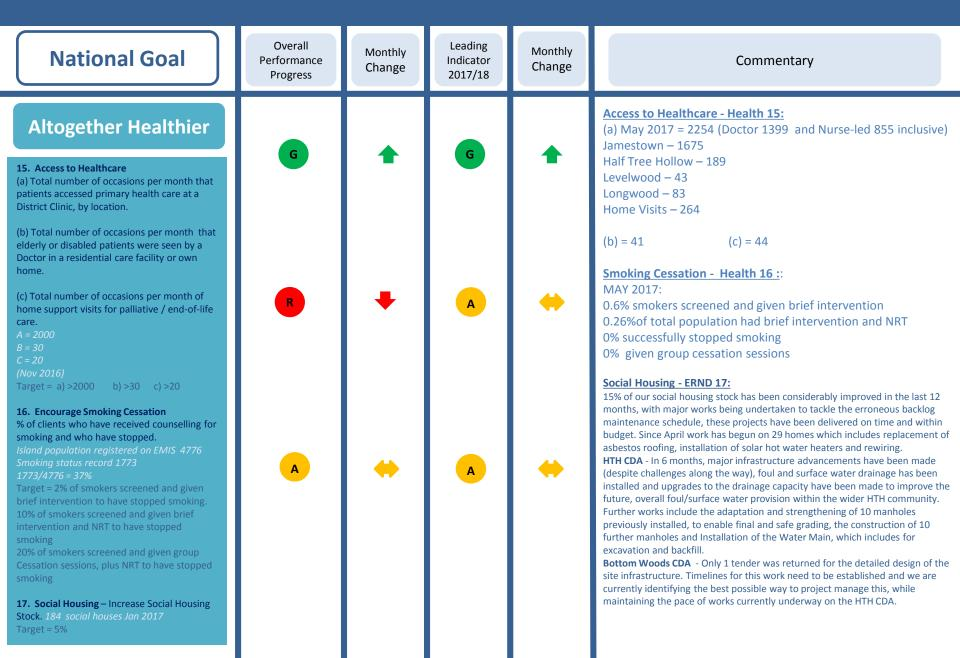
- 6% of areas were given a Red rating
- 4% of areas were given an Amber Striped rating
- 61% of areas were given an Amber rating
- 27% of areas were given a Green rating
- 2% of areas were given an unknown rating

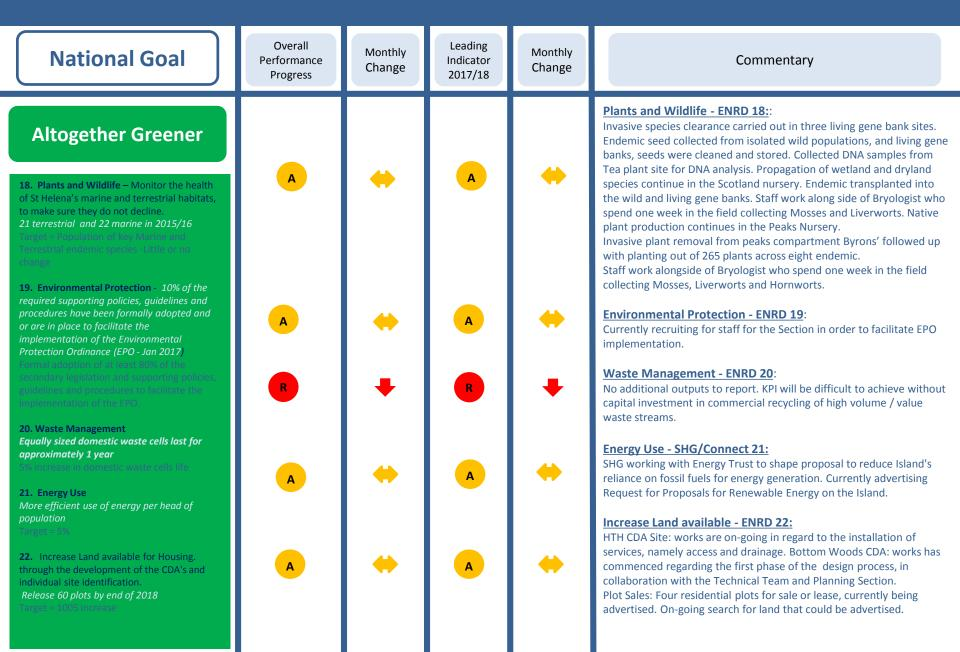
\*Figures may not total 100% due to rounding

National Goal	Overall Performance Progress	Monthly Change	Leading Indicator 2017/18	Monthly Change	Commentary
Altogether Safer Altogether Safer 1. Safeguarding – Number of referrals received for children's services % of referrals which required a single assessment and % of these assessments completed within timescales 309 referrals received 33% required single assessments Approx. 90% completed within timescales 95% completed within timescales 2. Joint visits are done with OT and MH. (Demonstrates joined up multi-agency work in the community)	G A A	<ul> <li>▲</li> <li>↔</li> </ul>	G	<ul> <li>▲</li> </ul>	<ul> <li>Safeguarding 1: 12 referrals were received in May. 33% percent of these required a single assessment. 100% of these assessments were completed in timescales</li> <li>Safeguarding 2 : May 2017 OPS team completed 3 joint assessments. Adults Team completed 2 joint visits.</li> <li>Safeguarding 3: May: Adults and OPS to complete a full survey of all residential care.</li> </ul>
<ul> <li>47 OT joint visits and 2 MH joint visits for 2016.</li> <li>3. Number of residents in care who rate our care positively.</li> <li>Service user survey to be developed and 2017/18 a year to baseline this data to improve as we move forward.</li> <li>4. Setting up a service user group to help shape policy.</li> <li>Currently setting up Happy Hearts committee.</li> </ul>	G	•	G	•	Safeguarding 4: OPS Age Task Force Constitution is nearly completed. Happy Hearts has now come under the Umbrella of the Disabled Society. Happy Hearts Members will be recruited to join the Disabled Society at the AGM in July. Reduce Overall Crime - Police 5:
<ul> <li>5. Reduce Overall Crime.</li> <li>Based on 2016/17 PPY figure, which will be divided by 12 and monitored on a monthly basis. Less than five year average (also compared to 2016 – 2017 figure)</li> <li>6. The St Helena Fire &amp; Rescue Service will provide an immediate response to all related emergencies.</li> <li>Monitored on a monthly basis based upon the number of calls attended.</li> <li>Attendance within 12 mins for the first appliance</li> </ul>	G	+	G	*	May = 11 (5a) 90% of victims and callers to the police to be contacted for a survey with 75 % satisfaction– 4 surgeries per month- 4 (5b) 10% reduction in RTAs 7 in total <u>STH Fire &amp; Rescue Service response - Police 6</u> : May - Fire Service average time is 10 minutes

National Goal	Overall Performance Progress	Monthly Change	Leading Indicator 2017/18	Monthly Change	Commentary
Altogether Healthier 7. Number of older persons (over 65) who are admitted to residential/sheltered accommodation. 13 admissions in residential/sheltered	A	*	A	•	Number of Older Persons - Safeguarding 7:: In May one person left sheltered accommodation and moved into the CCC. Number of People - Safeguarding 8:
accommodations for 2016/17 Target = 13 admissions 8. Number of people in the community receiving home care. For 2016 - 72 older persons in community receiving home care Target = Increase on bench mark 9. 90% of those receiving home care having	G	•	6	•	<ul> <li>May: Adults and Older Persons - 136 people receiving Home Care</li> <li><u>Receiving home care having had review - Safeguarding 9</u>: May: OPS completed 3 new assessments. (100 %) There were no reviews due in May for Adults.</li> </ul>
<ul> <li>b) 90% of those receiving home care having had social care review in last 12 months.</li> <li>Adults and Older adults 81.5%</li> <li>Target = 90%</li> <li>10. Number of adult social care assessments completed. 82 assessments completed.</li> <li>Target = Benchmarking this year</li> </ul>	G	•	G	•	Social Care Assessments - Safeguarding 10: May: Adults - 2 assessments completed 3 assessments completed this month with the OPS service Vaccination Coverage - Health 11:
<ul> <li>11. Vaccination Coverage - Children at 2 years of age, up to date with vaccinations.</li> <li>93.5% of total population of 2 year olds (October 2016)</li> <li>Target = 100%</li> <li>12. Diabetes</li> </ul>	G		G		96% (June 2016-May 2017) <u>Diabetes - Health 12:</u>
% of registered diabetes clients who have had their blood glucose and HbA1c tested at least once during the preceding year. 93% (October 2016) Target = >95%	G	T	9		94.7% (June 2016-May 2017)

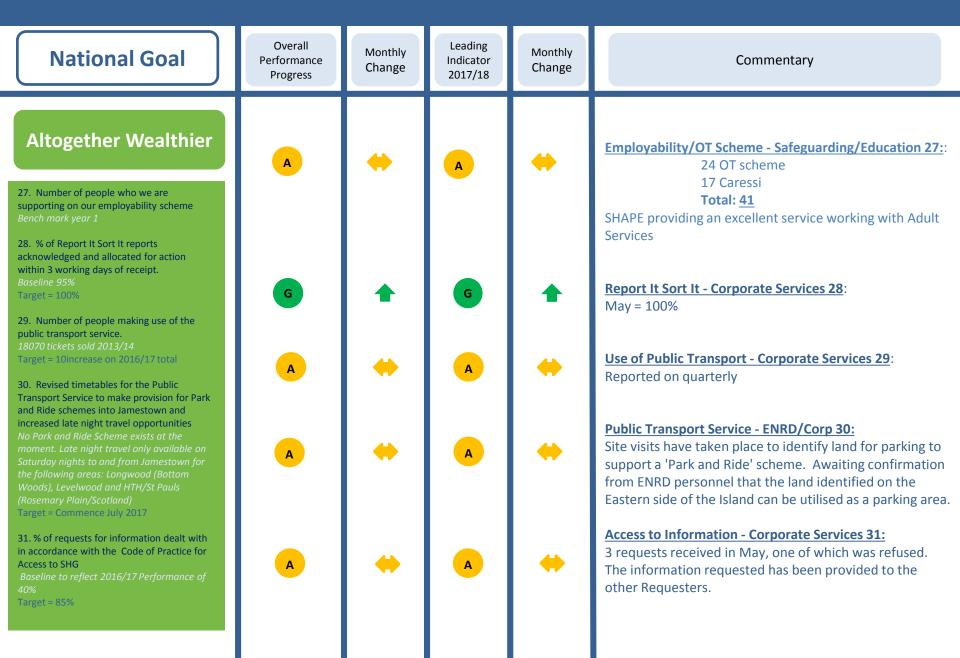






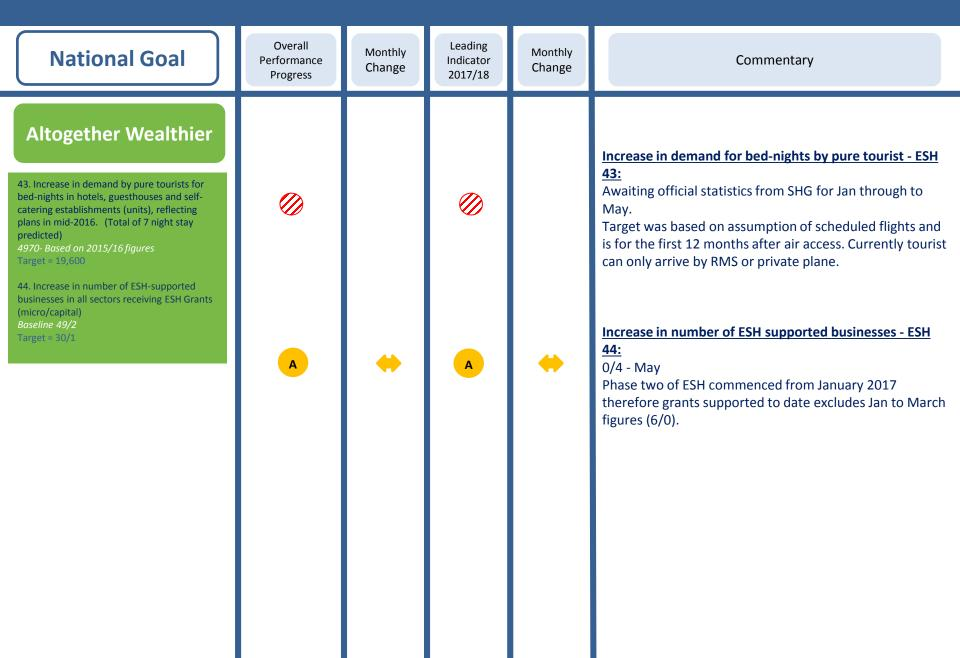
### Released: July 2017 Covering: May 2017

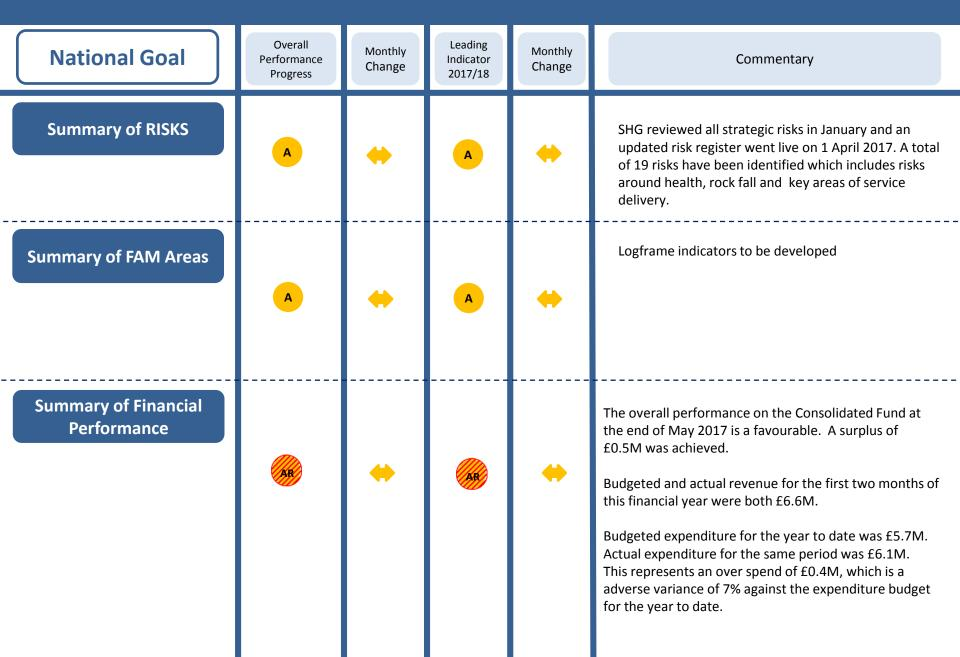
National Goal	Overall Performance Progress	Monthly Change	Leading Indicator 2017/18	Monthly Change	Commentary
Altogether Better for Children and Young People	A	+	A	•	Primary Education - Education 23: Reading 71% SPAG 44% Maths 51% (July 2016) Evaluation against the new standards/curriculum will be completed in
<ul> <li>23. Primary Education % of pupils achieving Level 4+ Target = Reading 60% English Skills 60% Maths 60%</li> <li>24. Secondary Education % of pupils achieving 5 GCSE A*-C including English and Maths</li> </ul>	A	•	A	•	July, with analysis completed in August. <u>Secondary Education - Education 24</u> : 22% (Aug 2016) August 2017 examinations will reflect new curriculum and grading scheme.
Target = 30%         25. % of teachers qualified to Level 4+         33.3% Target = 50%         26. Functional Skills programme that meets the needs of St Helena.	A	•	A	•	<ul> <li>% of teachers qualified - Education 25:</li> <li>33.3%</li> <li>Work continues on the teacher training initiative with first certifications expected in September 2017. Four teacher trainees are on track to complete the Certificate of Higher Education in Primary Education, with results expected in August 2017.</li> </ul>
Attendance at the St Helena Community College functional skills <b>programme</b> Annual Training Needs Assessment deferred to March 2017, not yet underway. SHCC Courses offered: 159 courses General/Community - Accredited 27 General/Community - Local 39 Professional - Accredited 10 Vocational - Accredited 10 Vocational - Accredited 47 Higher Education - Accredited 36 273 registrations from 1/9/2016 - 20/2/2016. 89 registrations continuing from 1/3/2016 - 1/9/2016.	G	•	G	•	Functional Skills Programme - Education 26:Training Needs Assessment currently underway.159 courses offered90 courses with active enrolmentCommunity Education: 56 courses, 14 accreditedHigher Education: 7 courses; 7 accreditedProfessional Studies: 7 courses; 7 accreditedTechnical/Vocational: 20 courses; 20 accredited521 students registered (1/9/16 - 31/5/17)716 course registrations (1/9/16 - 31/5/17)102 registrations in accredited L1 - L2 core skills courses(English, maths, ICT)
Total of 363 students enrolled in SHCC programmes to date. Target = Annual Training Needs Assessment completed. 100 courses offered ( with information on accreditation status and level) 300 course registrations					The formal Launch of the St Helena Community College was held on 17 May 2017 and attracted additional Interest and enrolment. As of the end of May 2017, SHCC reported 716 course registrations, with 521 individuals registered for 90 separate courses. Many of the courses on offer are via distance learning, and not all courses offered will actually attract registration.

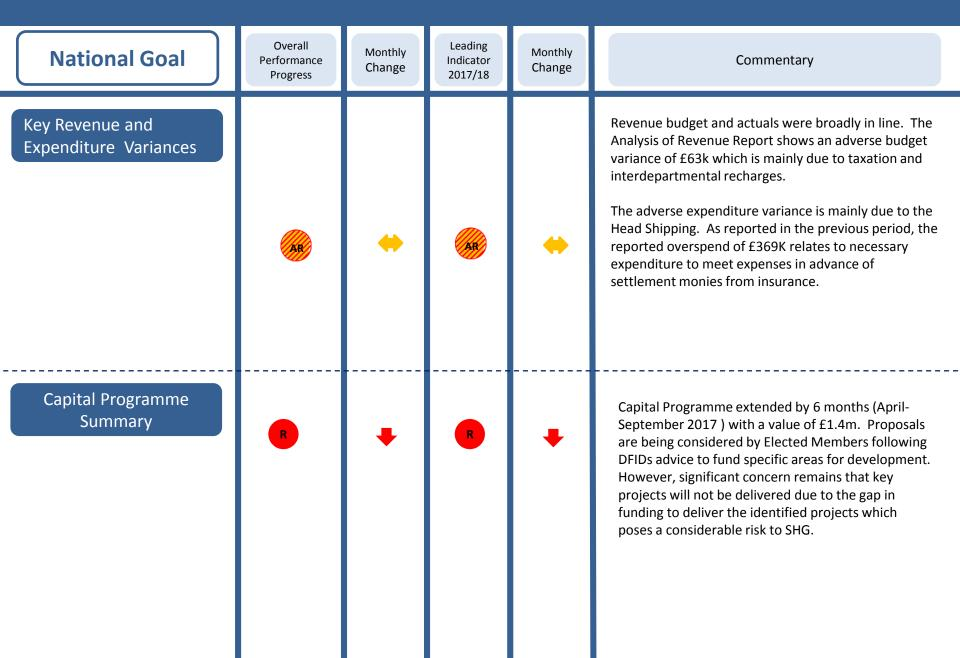


National Goal	Overall Performance Progress	Monthly Change	Leading Indicator 2017/18	Monthly Change	Commentary
Altogether Wealthier 32. Number of stay over tourist visitors to the Island. 2,054 (2013/14)	A	*	A	*	Stay Over Tourists - Immigration 32: May = Number of stay over visitors: 146 2017/18 YTD: 309, a 23 per cent decrease from the previous financial year Number of plane passengers: 69 2017/18 YTD: 86
Target = 10% increase on 2016/17 33. Sustainability % of energy generation from renewables 9.13% (2012/13) Target = 30%	A	•	A	•	<u>Sustainability - Connect 33</u> : May = 19.33%
34. ReliabilityUnplanned electricity interruptions per annum134 (2013/14)Target = 100	A	•	A	•	Reliability - Connect 34:May = 7Renewable electricity generation was slightly adverse on last year and the number of electricity outages keep us on track to meet the target.
<b>35. Communications</b> % of households with internet connections 59.5% (2015/16)	A		A		Communications - SURE 35: Reported on Annually
<b>36.</b> Regularly scheduled flights to St Helena Airport open and operational but in 2016/17 catered only to charter and medevac flights Air services procurement process completed by end May 2017 Practical planning for commencement of scheduled air services completed by March 2018 latest	A	*	A	+	Regularly scheduled flights - SHG 36:The current procurement exercise is nearing completion with the announcement of the preferred bidder by early UK summer 2017.Commencement of air services will follow once the regulatory permissions are granted and the necessary practical arrangements are in place. Work to understand the issues of turbulence and windshear is still ongoing.
<ul> <li>37. St Helena Airport maintains Airport Certification</li> <li>Original Airport certificate granted by ASSI in May 2016</li> <li>Airport recertified (6 month duration) in November 2016</li> <li>ASSI audit inspection in March 2017</li> <li>Implementation of any rectification actions arising from ASSI audit</li> </ul>	G	•	G	•	Airport Certification - Air Access 37: In April, ASSI granted an open-ended (i.e. not time bound) Aerodrome Certificate for St Helena Airport whilst the Air Traffic received certificates of competence for another year of approved operation (until 3rd April 2018). There were three flights into St Helena Airport during May - one medevac and two charter flights.









**Released: July 2017** *Covering: May 2017* 

### METHODOLOGY

For the Performance Tracker information is provided in five columns.

- The first ("Overall Performance Progress") is an indicator of progress over the past month relative to expectations at the beginning of the year.
- The second ("Monthly Change") highlights whether this progress is an improvement, or otherwise, from the previous month.
- The third ("Leading Indicator") aims to give a snapshot of how progress is likely going forward and provide a early warning system for potential issues.
- The fourth ("Monthly Change") highlights change against the Leading Indicator.
- The fifth ("Commentary") aims to provide a succinct overview of each area.

#### Key to Arrows:



Performance Improving



Performance Worsening



Performance Maintaining

RAG Criteria

